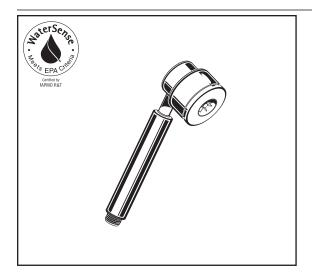
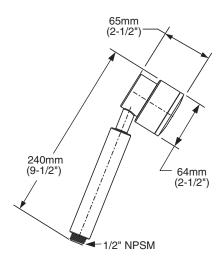


## FLOWISE® MODERN WATER SAVING HAND SHOWER



#### **MODEL NUMBER:**

1660.641 FloWise® Modern Water Saving Hand Shower



#### **GENERAL DESCRIPTION:**

Hand shower uses 40% less water than standard 2.5gpm hand showers. Hand shower rated at 1.5gpm/5.7L/min. maximum flow rate. Hand shower has single spray function using Turbine Technology. Pressure compensating flow control device. Includes check valve.

#### **PRODUCT FEATURES:**

Water Saving: Saves 40% in water usage.

**Pressure Compensating Flow Control Device:** Provides consistent flow over a wide pressure range.

Single Function: Hand Shower provides drenching spray

for full coverage of the user.

Easy Clean Spray Nozzles: Easily clean lime and

calcium build up. Nozzles will not clog.

#### SUGGESTED SPECIFICATION

Hand shower shall save 40% in water usage. Hand shower shall always start at 1.5gpm/5.7L/min. Hand shower shall have a pressure compensating control device and shall include a check valve. Fitting shall be American Standard Model # 1660.641.

© 2013 AS America Inc.



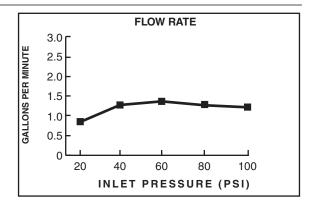
# FLOWISE® MODERN WATER SAVING HAND SHOWER

### **CODES AND STANDARDS**

These products meet or exceed the following codes and standards:

ASME A112.18.1 CSA 125.1





			Finish Options	
Product		Polished Chrome	PVD Satin Nickel	
Number	Description	002	295	
1660.641	FloWise® Modern Water Saving Hand Shower			

Hand Shower Accessories					
Product Number	Description				
8888.035	59" Metal Shower Hose				
8888.053	79" Metal Shower Hose (Chrome Only)				
1660.400	Vacuum Breaker				
1660.410	Shower Arm Diverter				
8888.096	Shower Arm Bracket				

Hand Shower Accessories					
Product Number	Description				
8888.036	Fixed Wall Bracket				
8888.037	Wall Supply				
8888.068	Round Wall Supply				
8888.069	Square Wall Supply				
8888.038	Wall Supply Bracket				