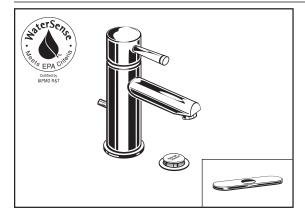


SERIN® SINGLE CONTROL LAVATORY FAUCET

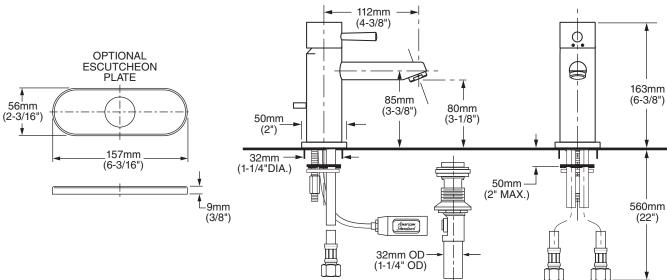


MODEL NUMBER:

2064.101 Serin Single Control Monobloc Lever handle. Metal Speed Connect® pop-up drain.

AVAILABLE ACCESSORY:

2064.101P Escutcheon Plate Only



GENERAL DESCRIPTION:

Brass body. Washerless 35mm ceramic disc valve cartridge with integral hot limit safety stop. Braided flexible supply hoses with 3/8" compression connectors. 20" (500mm) long flexible stainless steel drain cable is pre-assembled to faucet body. Metal Speed Connect® drain body with 1-1/4" (32mm) tail piece. 1.5 gpm/5.7L/min. maximum flow rate. Fitting can be mounted on 4" centers using optional escutcheon (2064.101P) or single hole mounting method.

PRODUCT FEATURES:

Brass Construction: Durable. Easy to clean. Ideal for prolonged contact with water.

Ceramic Disc Valve Cartridge: Assures a lifetime of smooth handle operation and drip-free performance.

Adjustable Hot Limit Safety Stop: Limits the amount of hot water allowed to mix with cold. Reduces the risk of accidental scalding.

Lead Free: Faucet contains ≤ 0.25% total lead content by weighted average.

Exclusive Speed Connect Metal Drain:

- Fewer parts. Installs in less time.
- No adjustments required seals the first time, every time.
- Flexible stainless steel cable installs effortlessly in tight spaces.

Choice of Finishes: Available in Polished Chrome or Satin Nickel (PVD).

SUGGESTED SPECIFICATION:

Single control lavatory faucet shall feature a brass body and metal lever handle. Fitting shall be equipped with flexible supplies with 3/8" compression connectors. Shall also feature washerless ceramic disc valve cartridge with an integral hot limit safety stop. Shall also feature a metal drain body with stainless steel cable actuation. Fitting shall be American Standard Model # 2064.101.

© 2013 AS America, Inc.

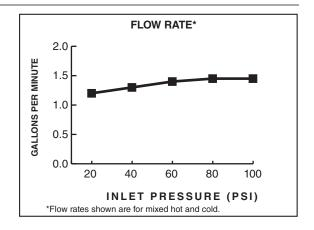


SERIN® SINGLE CONTROL LAVATORY FAUCET

CODES AND STANDARDS

These products meet or exceed the following codes and standards:

ANSI A117.1 ASME A112.18.1 NSF 61/Section 9 and Annex G CSA B 125



			Finish Options	
Product		Polished Chrome	PVD Satin Nickel	
Number	Description	002	295	
2064.101	Serin Single Control Monobloc. Metal Speed Connect® pop-up drain.			
2064.101P	Optional Escutcheon Plate Only (For Mounting on 4" Centers)			

Ł

Meets the American Disabilities Act Guidelines and **ANSI A117.1** Requirements for the physically challenged.

Aerator Modifications	Parts Suffix**	
0.5gpm (1.9Lpm) PCA* Spray	F05	
0.5gpm (1.9Lpm) Vandal Resistant PCA* Spray	V05	
1.0gpm (3.8Lpm) PCA Aerator	F10	
1.0gpm (3.8Lpm) Vandal Resistant PCA Aerator	V10	
1.5gpm (5.7Lpm) Vandal Resistant PCA Aerator	V15	

^{*}PCA — Pressure Compensating

© 2013 AS America, Inc.

Revised 10/12

^{**}To modify a product, add suffix after the 4th digit (ex. 2064<u>F05</u>101.002)