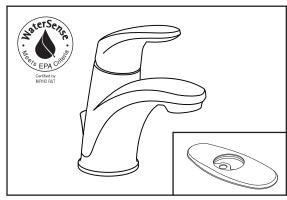


# COLONY® PRO SINGLE CONTROL LAVATORY FAUCET



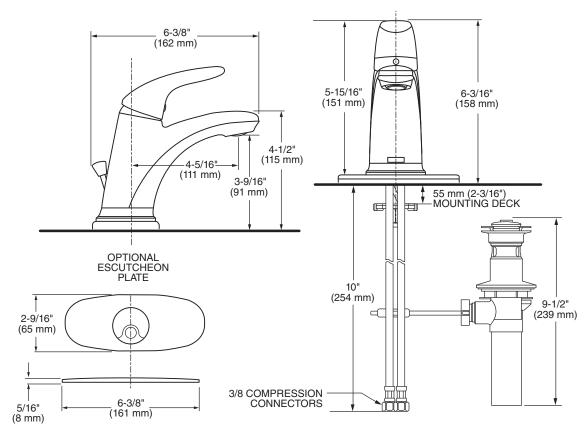
7075.100 Shown

#### **MODEL NUMBER:**

- ☐ 7075.100 Single Control Lavatory
  Metal lever handle. Metal pop-up drain.
- ☐ 7075.102 Single Control Lavatory Metal lever handle. 50/50 Pop-up drain.
- ☐ 7075.104 Single Control Lavatory
  Metal lever handle. LESS drain.
  LESS pop-up rod & hole.

### **AVAILABLE ACCESSORY:**

□ 2000.102P Escutcheon Plate Only



#### **GENERAL DESCRIPTION:**

Metal body. Washerless 35 mm ceramic disc valve cartridge with integral hot limit safety stop. 24" color-coded braided flexible supply hoses with 3/8" compression connectors. 1.2 gpm/4.5 L/min. maximum flow rate. Fitting can be mounted on 4" centers using optional escutcheon (2000.102P) or single hole mounting method.

## **PRODUCT FEATURES:**

**Ceramic Disc Valve Cartridge:** Assures a lifetime of smooth handle operation and drip-free performance.

**Adjustable Hot Limit Safety Stop:** Limits the amount of hot water allowed to mix with cold. Reduces the risk of accidental scalding.

**Lead Free:** Faucet contains ≤ 0.25% total lead content by weighted average.

#### SUGGESTED SPECIFICATION

Single control lavatory faucet shall feature a metal body and metal lever handle. Shall also feature washerless ceramic disc valve cartridge with integrated hot limited saftey stop. Fitting shall be American Standard Model # 7075.\_\_\_.

© 2016 AS America, Inc. 9/16

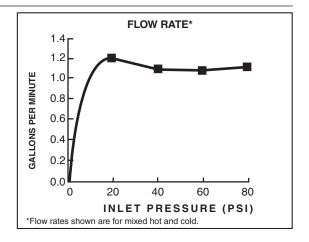


## COLONY® PRO SINGLE CONTROL LAVATORY FAUCET

## **CODES AND STANDARDS**

These products meet or exceed the following codes and standards:

ANSI A117.1 ASME A112.18.1 CSA B125.1 NSF 61/Section 9 NSF 372



			Finish Options		
Product			Polished Chrome	Legacy Bronze	PVD Satin Nickel
Number	Description		002	278	295
7075.100	Colony PRO Single Control Lavatory Faucet. Metal lever handle. Metal pop-up drain.	E			
7075.102	Colony PRO Single Control Lavatory Faucet. Metal lever handle. 50/50 Pop-up drain.	E			
7075104	Colony PRO Single Control Lavatory Faucet. Metal lever handle. LESS drain. LESS pop-up rod & hole.	E			
7075.102P	Optional Escutcheon Plate Only (For mounting on 4" centers)				

Meets the American Disabilities Act Guidelines and ANSI A117.1 Requirements for the physically challenged.