

ARTIFACTS_{TM}

Features

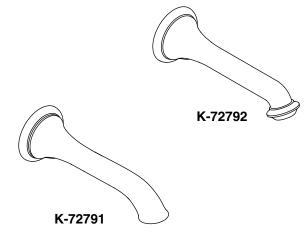
- Metal construction
- · Wall-mount installation with slip-fit connection and NPT threads

WALL-MOUNT BATH SPOUT K-72791 ALSO K-72792



Specified model meets or exceeds the following:

ASME A112.18.1/CSA B125.1



Colors/Finishes

- CP: Polished Chrome
- Other: Refer to Price Book for additional colors/finishes

Specified Model

Model	Description	Color/Finish	
K-72791	Wall-mount bath spout	□ CP	☐ Other
K-72792	Wall-mount bath spout	□ CP	□ Other

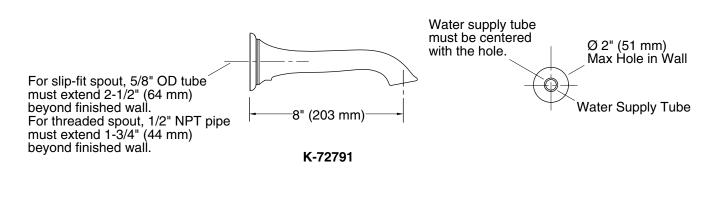
Product Specification

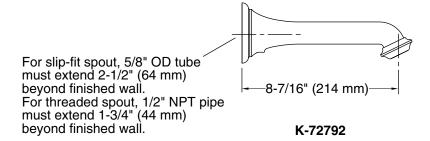
The wall-mount bath spout shall be of metal construction. Spout shall feature slip-fit connection and NPT threads. Bath spout shall be K-

ARTIFACTS_{TM}

Installation Notes

Install this product according to the installation guide.





Product Diagram

