

# **Archer®**

62" BubbleMassage™ Bath **K-2593-G** 



#### **Features**

- End drain.
- Slotted overflow for maximum bathing depth.
- Variable-speed blower for adjusting hydromassage intensity.
- Automatic purge cycles remove residual water from air channels after use.
- Integral lumbar support and armrests for comfort.
- Textured bottom surface.
- Lighted keypad control.
- Coordinates with other products in the Archer® collection.
- 61-3/4" (1568 mm) x 31-3/4" (806mm) x 22" (559 mm)

## Material

Acrylic

## **Hydrotherapy**

118-122 BubbleMassage<sup>™</sup> airjets.

#### Installation

Freestanding

## **Required Accessories**

K-7271 Brass Slotted Overflow Bath Drain or

K-7272 PVC Slotted Overflow Bath Drain

### **Recommended Accessories**

K-24916 Wireless Music Kit

# Codes/Standards

ASME A112.19.7/CSA B45.10 CSA B45.5/IAPMO Z124 UL 1795 Greenguard UL 2818 - Gold

## **KOHLER® One-Year Limited Warranty**

See website for detailed warranty information.

## **Available Color/Finishes**

Color tiles intended for reference only.

Color	Code	Description
	0	White
	96	Biscuit
	47	Almond
	NY	Dune
	G9	Sandbar

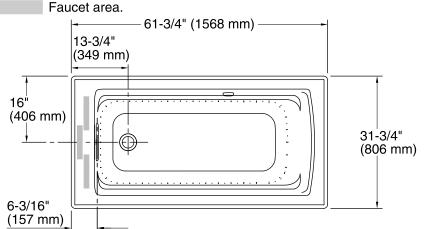


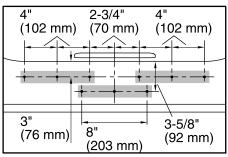


## **Archer®**

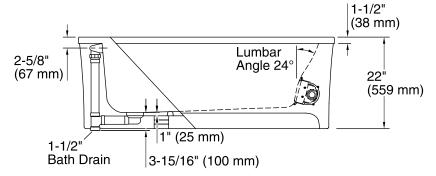
# 62" BubbleMassage™ Bath **K-2593-G**

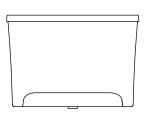
No change in measurements if connected with drain illustrated. (K-7272)





Faucet Hole Locations (For KOHLER® Brand Only)





## **Required Electrical Service**

One dedicated circuit required, protected with Class A Ground-Fault Circuit-Interrupter (GFCI) or Residual Current Device (RCD).

Blower: 120 V, 15 A, 60 Hz

#### **Technical Information**

All product dimensions are nominal. Installation: Freestanding

Drain location: End

Basin area, bottom: 45-1/8" x 19-11/16" (1147 mm x 500 mm)

Basin area, top: 52-3/4" x 25-5/16" (1339 mm x 643 mm)

Weight: 94.5 lbs (42.9 kg)

Minimum floor load: 43.8 lbs/ft² (213.9 kg/m²)

Water depth: 15-1/16" (383 mm)

Water capacity: 58 gal (219.6 L)

Template: Footprint, 1265460, not required, not

included

Electrical component Blower: 120 V, 10 A, 60 Hz, 300 W

rating:

Blower speed: Variable

#### **Notes**

Measure your actual product for rough-in details. Install this product according to the installation instructions.

The hot water supply should be 70% of the capacity of the bath or greater. Installations will vary.

Provide one grounded electrical outlet within 24" (610 mm) of each component.

This bath is designed for freestanding installation only.

