

Dexter™
Urinal
K-5016-ER

#### **Features**

- Siphon jet urinal.
- 0.5 or 1.0 gpf (1.9 or 3.8 lpf) based on valve selected.
- Includes inlet and outlet spuds and hangers.
- Includes anit-backsplash walls.
- 14-1/2" extended rim.

#### Material

Vitreous china.

## Installation

• 3/4" rear spud.

## **Water Conservation & Rebates**

Watersense® compliant when used with WaterSense flushometer.

## Components

Additional included component/s: 3/4" Inlet Spud, 2" Outlet Spud, and Hanger (2 Required).





# Codes/Standards

**ADA** 

ASME A112.19.2/CSA B45.1 DOE - Energy Policy Act 1992 EPA WaterSense® California Energy Commission (CEC) ADA ICC/ANSI A117.1

# **KOHLER® One-Year Limited Warranty**

See website for detailed warranty information.

## **Available Color/Finishes**

Color tiles intended for reference only.

Color	Code	Description
	0	White
	96	Biscuit
	47	Almond
	7	Black Black™

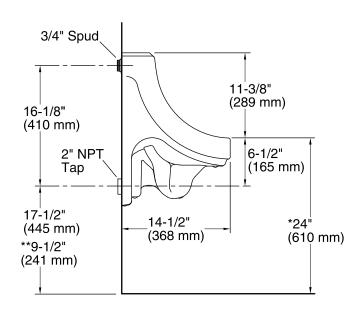


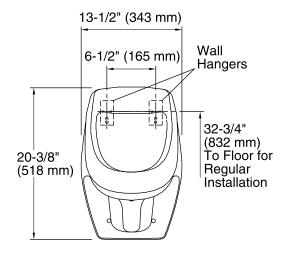


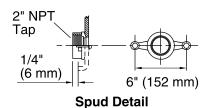


\*Urinal complies with ADA requirement when installed per Section 605 of the Act.

<sup>\*\*</sup>Recommended outlet height for ADA compliance.







# **Technical Information**

All product dimensions are nominal.

Flush outlet Siphon jet

technology:

Spud size: 3/4", outlet, Rear Max. Water per Flush: 0.5 gal (1.9 L)

#### **Notes**

Install this product according to the installation guide.

Refer to manufacturer's instructions and local codes for flushometer requirements.

ADA compliant when installed to the specific requirements of these regulations.

