

Northland™

Top-mount Bar Sink K-6579-1

Features

- 15-inch minimum base cabinet width.
- KOHLER cast iron.
- Acid-resistant enamel finish.
- Single bowl.
- Single faucet hole.
- 15" (381 mm) x 15" (381 mm)

Recommended Accessories

K-9000 P-Trap

Optional Accessories

K-8801 Sink Strainer



ADA

Codes/Standards

ASME A112.19.1/CSA B45.2 ADA ICC/ANSI A117.1

KOHLER® Enameled Cast Iron Kitchen Sink - Lifetime Limited Warranty

See website for detailed warranty information.

Available Color/Finishes

Color tiles intended for reference only.

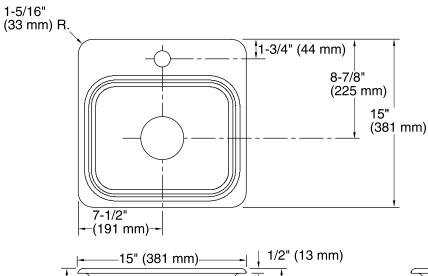
Color	Code	Description
	0	White
	96	Biscuit
	47	Almond
415	7	Black Black™

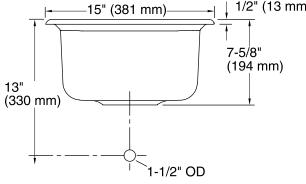


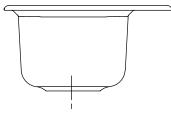


KOHLER®

Top-mount Bar Sink K-6579-1







Technical Information

All product dimensions are nominal.

Bowl configuration: Single Installation: Top-mount

Cutout: Top-mount, 14-1/4" x 14-1/4" (362 mm x

362 mm) with 1" (25 mm) radius corners

Bowl area Length: 9-1/4" (235 mm)

Width: 12" (305 mm) Bowl depth: 7" (178 mm)

Number of deck holes: 1

Faucet hole(s): 1-3/8" (35 mm)
Drain hole: 3-7/8" (98 mm)

Notes

Install this product according to the installation instructions.

ADA compliant when installed to the specific requirements of these regulations.

