

Buy it for looks. Buy it for life.®

DESCRIPTION

- Brass construction with a chrome plated, or LifeShine polished brass finish
- Designed to allow replacement of a 2 or 3 handle tub/shower valve.
- Installation requires a minimum clearance of 6" between horizontal ♀ (critical level) and spout outlet ♀.

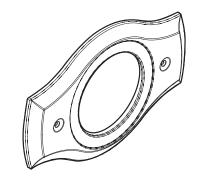
STANDARDS

 Designed and manufactured to comply with the requirements of: CSA B125 and ASME A112.18.1M and all requirements referenced therein

WARRANTY

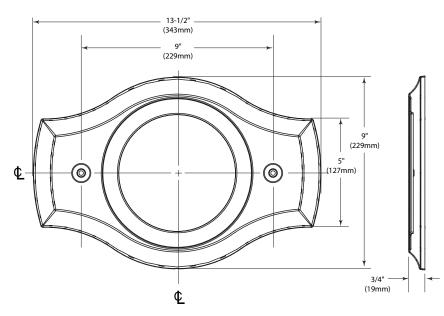
• Warranted for one year against material or manufacturing defects

Specifications

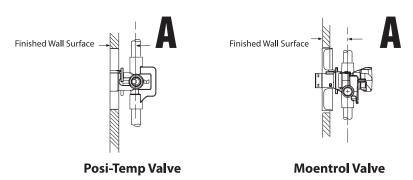


Tub/Shower Cover Plate

MODEL	FINISH
1920	Chrome
1920P	Polished Brass



If dimension A in the diagrams below exceeds 2" for Posi-Temp valves or 1-5/8" for Moentrol valves a valve extension kit will be required. Please order the 96945 series kit for Posi-Temp valves and the 1136 series kits for Moentrol valves (must designate finish)



CRITICAL DIMENSIONS

(DO NOT SCALE)

FOR MORE INFORMATION CALL: 1-800-BUY-MOEN

Rev. 9/05 www.moen.com