# COMMERCIAL

## Specifications

#### DESCRIPTION

- Metal and brass construction with Chrome plated finish, also in Classic Brushed Nickel (CBN) finish
- Single function handheld shower with non-positive shut off
- Contains: hand-held shower, stainless steel, 1 1/2" dia. slide bar grab bar, drop ell, vacuum breaker, 69" metal hose and mounting hardware
- Easy cleaning rubber nozzles

#### FLOW

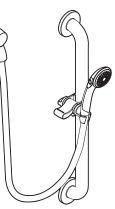
• 2.5 gpm (9.5 L/min) maximum at 80 psi

#### STANDARDS

 Third party certified to ASME A112.18.1/CSA B-125.1, ASSE 1014 and all applicable requirements referrenced therein
Includes ADA compliant grab bar

#### WARRANTY

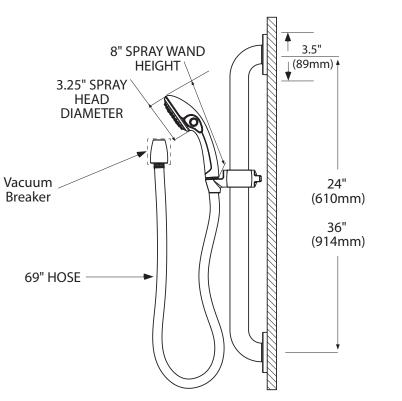
• Warranted for 5 years against material or manufacturing defects

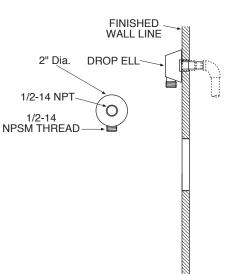


Handheld With Slide Bar/Grab Bar

Model: 52224GBM25 (24" Grab Bar) 52224GBM25CBN (24" Grab Bar) 52236GBM25 (36" Grab Bar) 52236GBM25CBN (36" Grab Bar)







### **CRITICAL DIMENSIONS**

(DO NOT SCALE)