# **WhisperControl**

## **Specification Submittal Data**

# FV-WCCS1-W (White)

### FV-WCCS1-A (Light Almond)

### **Condensation Sensor Plus – Fan Only**

- Combination humidity and temperature sensor anticipates dew point, automatically turning the fan on.
- Adjustable Minutes Per Hour fan timer (0-60 mins) for compliance with ASHRAE 62.2.
- Moisture Sensitivity Selector allows fine tuning for dry or moist environments.
- Automatic Fan Control 30 minute countdown timer initiates after moisture returns to normal levels.
- Manual Fan Control 20 minute countdown timer initiates once fan is turned on.
- Blue LED indicates when the fan is on.
- Commercial Grade 8 Amp max load, 2 year limited warranty\*.
- For indoor use. Includes matching wall plate.
- May be used to comply with ASHRAE 62.2, LEED, ENERGY STAR<sup>®</sup> 3.0 and CALGreen.

Product Specifications

Ground

Feature

Amperage

Maximum Fan Load

Voltage

Dry Contact Switching

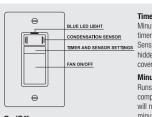
Terminations

Connections (Copper Wire Connections)

Max Fluorescent Light Load

Standards and Classifications

Warranty




On/Off FV-WCCS1-W (White) FV-WCCS1-A (Light Almond)

Moisture Sensitivity Selector: Adjusts the unit's sensitivity based on regional climate, size of bathroom and preferred dryness level. Choose from High, Average or Low sensitivity.

Fan ON/OFF: Turns 20-minute countdown timer ON and OFF (can be used to temporarily override the Condensation Sensor Plus).

Timer and Sensor Settings: Minutes Per Hour (MPH) fan timer (left) and Moisture Sensitivity Selector (right), hidden behind a removable



#### Minutes Per Hour (MPH) Fan Timer:

Runs fan for a selected amount of time every hour, (0-60 mins.) for compliance with ASHRAE 62.2. For example, set to "0", the MPH timer will never turn on. Set to "10", the MPH timer will turn the fan on 10 minutes every hour. Set to "60", the MPH timer will run the fan all the time. The MPH fan timer will also credit any manual use time to the next hours operation (up to 3 hours ahead).



 $\mbox{High Sensitivity}$  - Most sensitive setting, for dryer climates and/or larger rooms.

Average Sensitivity Sensitivity - Condensation Sensor Plus comes factory set to this most common setting. Low Sensitivity - Least sensitive setting, used in hotter and more humid climates

\* One year additional fan warranty available when a Panasonic WhisperCeiling/Lite, WhisperValue or WhisperFit/Lite fan is controlled by the Panasonic Condensation Sensor Plus.

Grounding

Blue LED When On

15

8 Amps

120 Volts

24 Volt AC Input/Output

6" Leads

Use #14 or #12

N/A

UL/CSA Listed

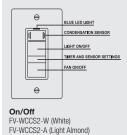
2 Year Limited

### FV-WCCS2-W (White) FV-WCCS2-A (Light Almond)

### **Condensation Sensor Plus – Fan/Light**

- Combination humidity and temperature sensor anticipates dew point, automatically turning the fan on.
- Adjustable Minutes Per Hour fan timer (0-60 mins) for compliance with ASHRAE 62.2.
- Moisture Sensitivity Selector allows fine tuning for dry or moist environments.
- Automatic Fan Control 30 minute countdown timer initiates after moisture returns to normal levels.
- Manual On/Off Fan Control 20 minute countdown timer initiates once fan is turned on.
- Manual On/Off Light control.
- Blue LED indicates when the fan is on.
- Commercial Grade 8 Amp max load, 2 year limited warranty\*.
- For indoor use. Includes matching wall plate.
- May be used to comply with ASHRAE 62.2, LEED, ENERGY STAR® 3.0 and CALGreen.

Product Specifications		
Ground	Ground Grounding	
Feature	Blue LED When On	
Amperage	15	
Maximum Fan Load	8 Amps	
Voltage	120 Volts 24 Volt AC Input/Output	
Dry Contact Switching		
Terminations	6" Leads	
Connections (Copper Wire Connections)	Use #14 or #12	
Max Fluorescent Light Load 400 Watt		
Standards and Classifications	UL/CSA Listed	
Warranty	2 Year Limited	



Timer and Sensor Settings: Minutes Per Hour (MPH) fan timer (left) and Moisture Sensitivity Selector (right), hidden behind a removable



### Minutes Per Hour (MPH) Fan Timer:

Runs fan for a selected amount of time every hour, (0-60 mins.) for compliance with ASHRAE 62.2. For example, set to "0", the MPH timer will never turn on. Set to "10", the MPH timer will turn the fan on 10 minutes every hour. Set to "60", the MPH timer will run the fan all the time. The MPH fan timer will also credit any manual use time to the next hours operation (up to 3 hours ahead).

Moisture Sensitivity Selector: Adjusts the unit's sensitivity based on regional climate, size of bathroom and preferred dryness level. Choose from High, Average or Low sensitivity.

cover.

Fan ON/OFF: Turns 20-minute countdown timer ON and OFF (can be used to temporarily override the Condensation Sensor Plus).

**High Sensitivity** - Most sensitive setting, for dryer climates and/or larger rooms.



Average Sensitivity Sensitivity - Condensation Sensor Plus comes factory set to this most common setting.

Low Sensitivity - Least sensitive setting, used in hotter and more humid climates.

\* One year additional fan warranty available when a Panasonic WhisperCeiling/Lite, WhisperValue or WhisperFit/Lite fan is controlled by the Panasonic Condensation Sensor Plus.

For complete Installation Instructions visit **us.panasonic.com/ventfans** 

Panasonic Eco Solutions North America Eco Products Divsion Two Riverfront Plaza





# Panasonic

us.panasonic.com/ventfans

Newark, NJ 07102





, o

BLUE Red Blaci White

Õ

BLACK
WHITE



# **WhisperControl**

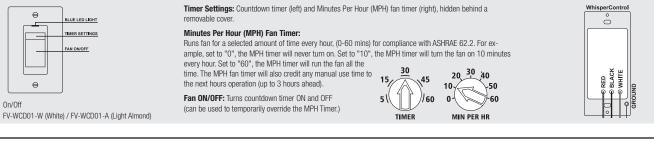
## **Specification Submittal Data**

# FV-WCD01-W (White)

## FV-WCD01-A (Light Almond)

### Preset Countdown and Hourly Timer – Fan Only

- Preset for 5-15-30-45 or 60 minute intervals.
- Adjustable Minutes Per Hour fan timer (0-60 mins) for compliance with ASHRAE 62.2.
- Manual On/Off Fan Control.
- Blue LED indicates when the fan is on.
- Commercial Grade, 8 Amp max load, 2 year limited warranty.
- For indoor use. Includes matching wall plate.
- May be used to comply with ASHRAE 62.2, LEED AND ENERGY STAR® 3.0.



### FV-WCD02-W (White) FV-WCD02-A (Light Almond)

### Preset Countdown and Hourly Timer - Fan/Light

- Preset for 5-15-30-45 or 60 minute intervals.
- Adjustable Minutes Per Hour fan timer (0-60 mins) for compliance with ASHRAE 62.2.
- Manual On/Off Fan Control.

⊜

θ

On/Off

- Manual On/Off Light Control.
- Blue LED indicates when the fan is on.

BLUE LED LIGHT

LIGHT ON/OFF

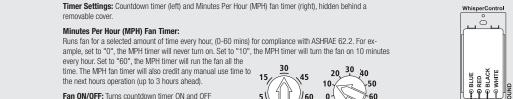
TIMER SETTINGS

FAN ON/OFF

- Commercial Grade, 8 Amp max load, 2 year limited warranty.
- For indoor use. Includes matching wall plate.
- May be used to comply with ASHRAE 62.2, LEED AND ENERGY STAR® 3.0.



Product Specifications		
Ground	Grounding	
Feature	Blue LED When On	
Amperage	8 Amp	
Voltage	120 Volt	
HP Rating	1HP-120V	
Termination	6" Leads	
Standards & Certifications	UL/CSA Listed	
Warranty	2 Year Limited	



TIMER

(can be used to temporarily override the MPH Timer.) FV-WCD02-W (White) / FV-WCD02-A (Light Almond)

For complete Installation Instructions visit us.panasonic.com/ventfans

Model	Quantity	Comments	Project:
			Location:
			Architect:
			Engineer:
			Contractor:
			Submitted by:
			Date:



us.panasonic.com/ventfans





Product Specifications

Grounding Blue LED When On

8 Amp

120 Volt

1HP-120V

6" Leads

UL/CSA Listed

Ground

Feature

Amperage

Voltage

HP Rating

Termination

Standards & Certifications

ւՄիս
------



	TIMER	MIN PER H	к
	$\bigcirc$		
ſ			
L			

MIN PER HR

Product Spe	Product Specifications		
Ground	Grounding		
Feature	Blue LED When		
Amperage	8 Amp		
Voltage	120 Volt		
HP Rating	1HP-120V		
Termination	6" Leads		