

WINDHAM_{TM}

Features

- Vitreous china
- · Available in round and elongated bowls
- 5-year limited warranty
- Flushes efficiently regardless of incoming water pressure
- Three-bolt, quick-connect installation system
- Less seat and supply
- 14" (356 mm) rough-in
- 2" (51 mm) glazed trapway
- 8" (203 mm) x 9" (229 mm) water area
- 1.28 gpf (4.8 lpf)
- 29-1/4" (743 mm) x 16-7/8" (429 mm) x 28-9/16" (725 mm) [402078]
- 31-1/4" (794 mm) x 16-7/8" (429 mm) x 28-9/16" (725 mm) [402079]

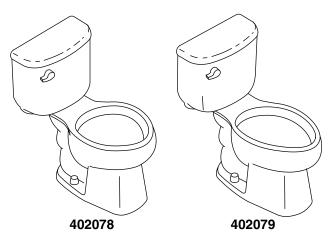
Codes/Standards Applicable

Specified model meets or exceeds the following:

- ASME A112.19.2/CSA B45.1
- EPA WaterSense_®

HET-HIGH EFFICIENCY TOILET 402078 ALSO 402079





Colors/Finishes

- 0: White
- Other: Refer to Price Book for additional colors/finishes

Specified Model

Мо	del	Description	Included Tank	Included Bowl	Colors/	Finishes
402	2078	HET- High Efficiency Toilet – round bowl	404544	403015	□ 0	☐ Other
402	2079	HET- High Efficiency Toilet – elongated bowl	404544	403215	0	□ Other

WINDHAM

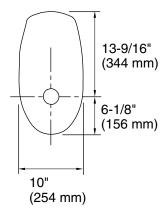
Product Information

Fixture:	
Configuration	two-piece
Water per full flush	1.28 gallons (4.8 L)
Passageway	2" (51 mm)
Water area	8" (203 mm) x 9" (229 mm)
Seat post hole centers	5-1/2" (140 mm)

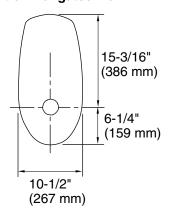
Included components:				
Round bowl OR	403015			
Elongated bowl	403215			
Tank	404544			
Tank cover	85205			
Trip lever	84625			
Bolt cap accessory pack	1013092			

1" 29-1/4" (743 mm) 402078 (25 mm) 31-1/4" (794 mm) **402079** 16-7/8" (429 mm) 9-3/4" (248 mm) 28-9/16" (725 mm) 15" (381 mm) 5-1/4" (133 mm) 4-1/8" 9" (229 mm) 14" (105 mm) 3/8" NPT Supply (356 mm) € of Outlet

Front of Round Bowl



Front of Elongated Bowl



Product Diagram

