TOTO_®

ABR781

Clayton® 60" x 32" Air Bath™

FEATURES

- 60" x 32" x 24-3/4"
- Luxuriously deep bathing well
- Cast-acrylic construction provides high durability
- Slip-resistant surface
- 1hp ultra-quiet blower
- 300 watt heated air injection system
- Final purge/drying cycle to clean each air jet
- Optional solid brass grab bar with various finishes
- LED lighting
- Multi-functional remote

Normal Mode: Fully adjustable massage level for just the right amount of comfort

Pulsating Mode: Powerful, penetrating massage Oscillation Mode: Wave-like, soothing massage

MODELS

- ABR781T
 Acrylic bathtub. Slip-resistant surface.

 Left blower
- ABR781S
 Acrylic bathtub. Slip-resistant surface.

 Right blower

COLORS/FINISHES

- Shell Color #01 Cotton #12 Sedona Beige
- Grab Bar
 #CP Polished Chrome
 #BN Brushed Nickel
 #PN Polished Nickel
- Jet Trim Color matched caps

CODES/STANDARDS

- Meets and exceeds ASME A112.19.7M, CSA B45.10, UL 1795, CSA C22.2 #218.2
- Certifications: IAPMO(cUSPC), Intertek/ETL, State of Massachusetts, City of Los Angeles and others
- Code Compliance: USPC, IPC, NSPC, NPC Canada, and others



PRODUCT SPECIFICATION

The TOTO® Clayton® Air Bath™ shall have a luxuriously deep bathing well. The Air Bath shall have a castacrylic construction that provides high durability with a slip-resistant surface. The Air Bath shall have a 1hp ultra-quiet blower, a 300 watt heated air injection system and a final purge/drying cycle to clean each air jet. The Air Bath shall have an optional solid brass grab bar with various finishes, LED lighting and a multifunctional remote. Air Bath shall be **TOTO Model ABR781**





Clayton® 60" x 32" Air Bath™

SPECIFICATIONS

• Size 60"L x 32"W

• Depth 21"

• Warranty 1 Year Limited Warranty on

acrylic tub

1 Year Limited Warranty on components and parts

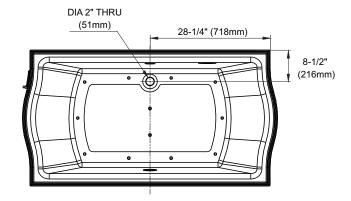
Material Lucite Cast Acrylic
 Electrical Requirements 15 AMP; 120V w/ GFCI

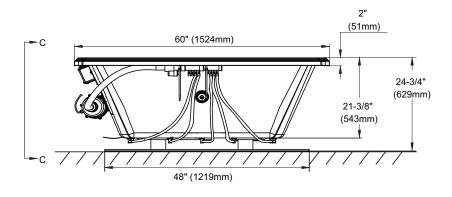
• Shipping Weight 130 lbs.

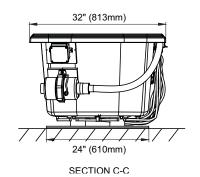
Shipping Dimensions 68"L x 39"W x 27"H
Gallons 65 to overflow

INSTALLATION NOTES

Floor support under bath must provide a minimum of 75 lbs/square foot (366 kg/square meter) loading.







TOTO_®

These dimensions and specifications are subject to change without notice