TOTO®

LT181

Curva[™] Undercounter Lavatory

FEATURES

- 17" x 14" Undercounter lavatory
- Mounting assembly complete with installation template and mounting screw set
- ADA compliant (with overflow to the rear)



MODELS

• LT181 (#01, #12)

COLORS/FINISHES

#01 Cotton
#12 Sedona Beige

CODES/STANDARDS

- Meets and exceeds ASME A112.19.2/CSA B45.1
- Certifications: IAPMO(cUPC), State of Massachusetts, City of Los Angeles, and others
- Meets ADA guidelines and ANSI A117.1 requirements when countertop is installed 864mm (34") from finished floor and lavatory is installed 205mm (8-1/8") minimum from front edge.



PRODUCT SPECIFICATION

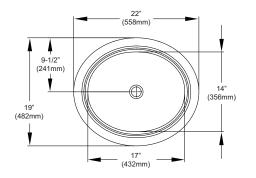
The undercounter lavatory shall be made of vitreous china. Lavatory shall be 17" in length and 14" in width. Product shall be with overflow and lavatory shall include mounting assembly. Lavatory shall be TOTO Model LT181_____.

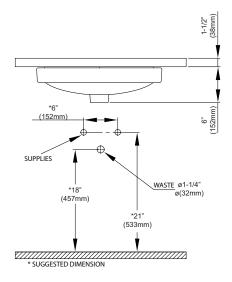
Curva[™] Undercounter Lavatory

SPECIFICATIONS

INSTALLATION NOTES

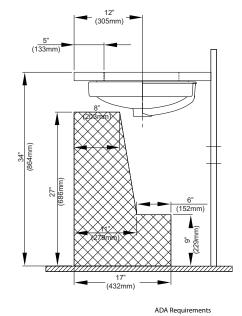
- 1-1/4" O.D. Waste
- Size 22"W x 19"D
- Basin 17"W x 14"D
- One Year Limited Warranty Warranty Vitreous china
- Material •
- Shipping Weight 23 lbs.
- Shipping Dimensions 22"W x 19"D x 9-1/4"H





TOTO_®

ADA Compliance Check Note: Overflow must be at rear



These dimensions and specifications are subject to change without notice

Ph: (888) 295-8134 | Fax: (800) 699-4889 | www.totousa.com

#SS-00429 v.02 Printed in U.S.A. | © TOTO LTD. 07/09 | Printed on recycled paper 3