# Eco Dartmouth® Close Coupled Toilet, 1.28GPF

#### **FEATURES**

- E-Max® flushing system, low consumption (1.28GPF/4.8LPF)
- · Universal height
- · Traditional, high profile close coupled toilet
- Elongated front bow and tank set, less seat
- · Color matched and chrome trip lever
- 12" Rough-in, less supply
- ADA compliant

# **MODELS**

CST754EF

#### **COMPONENTS**

- C754EF Elongated Front Bowl
- ST753E Tank and Cover only
- SS154 Traditional SoftClose® seat (sold separately)
- SS114 SoftClose® seat (sold separately)
- SS304 SoftClose® maple seat (sold separately)

### COLORS/FINISHES

Standard
 #01 Cotton
 #03 Bone
 #11 Colonial White
 #12 Sedona Beige

#51 Ebony

## PRODUCT SPECIFICATION

The two-piece low consumption E-Max flushing system toilet shall be 1.28GPF/4.8LPF. Toilet shall be universal height and ADA compliant. Toilet shall have high-profile tank, elongated front bowl and color matched/chrome trip lever. Toilet shall be TOTO Model CST754EF\_\_\_\_\_.





#### CODES/STANDARDS

- Meets and exceeds ASME A112.19.2/CSA B45.1
- Certifications: IAPMO(cUPC), EPA Watersense, State of Massachusetts, City of Los Angeles, and others
- Code compliance: UPC, IPC, NSPC, NPC Canada, and others
- Legislative Compliance: California AB715, California Green Building Code, City of Los Angeles Water Efficiency Ordinance
- ADA compliant (when installed with trip lever located on the approach side)







# Eco Dartmouth® Close Coupled Toilet, 1.28GPF/4.8 GPF

#### **SPECIFICATIONS**

Water Use
1.28 GPF/4.8LPF

Flush System E-Max
Min. Water Pressure 8 psi (static)
Water Surface 10-3/8" x 8-1/4"

Trap Diameter 2-1/8"
Rough-in 12"
Trap Seal 2-3/8"

Warranty
One Year Limited Warranty

 Material Vitreous china
Shipping Weight C754EF - 56.5lbs ST753E - 39.5lbs

Shipping Dimensions C754EF

29-1/8"L x 11-1/8"W1 x 15" W2 x 17-3/8"H

ST753E

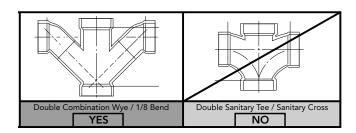
23-1/4"L x 9-5/8"W

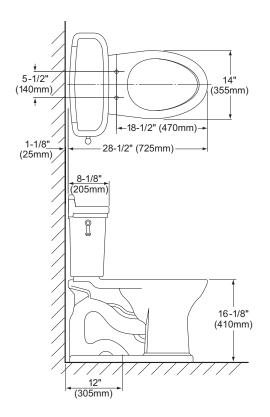
x 20-7/8"H

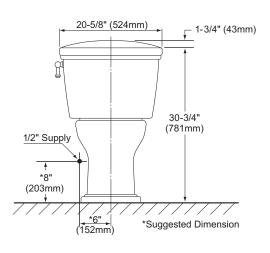
# **INSTALLATION NOTES**

Back-to-Back Toilet Installations:

TOTO recommends the use of a nationally listed, double sanitary tee-wye only, in vertical waste stacks, in accordance with the stipulations noted in the majority of nationally recognized plumbing codes.







TOTO®

These dimensions and specifications are subject to change without notice